# **Fiber Phase Shifter (FPS-002)**



Coherent or interferometric sensor systems, such as distributed acoustic sensors (DAS), often require a low loss, low-cost phase shifter or modulator to obtain the desired sensing signals. General Photonics' 2nd generation all fiber phase shifter/modulator provides phase shifts up to  $65\pi$  with a much lower half-wave voltage (~2 volts as compared with 10-20 volts for the 1st generation phase shifter) at frequencies from DC to 20 kHz. The all fiber construction results in low insertion loss and back reflection. In addition to fiber sensor systems, this compact device is ideal for fiber laser systems, fiber resonators, and fiber interferometers for precision phase tuning or phase modulation.

### Specifications:

Specifications.	
Wavelengths	1550, 1310, 1060, or 780nm
Fiber Type	SM: 1310/1550nm: Corning ClearCurve ZBL or equiv. 1060nm: Corning HI1060 or equiv. 780nm: Nufern 780HP or equiv. PM: 1550nm: Bend insensitive PM with MFD=6.5µm 1310nm: Bend insensitive PM with MFD=6.0µm 1060nm: Nufern PM 980XP or equiv.
Insertion Loss	<0.5 dB (at λc, excluding mode coupling loss and connectors)
Return Loss	>58 dB without connectors >55 dB with APC connectors >50 dB with PC connectors)
Total Phase Shift @500Hz, Vpp=150V	>65π (at 1550nm)
Half Wave Voltage (Vπ) @500Hz	2.5-4.5V typical (small frame) 0.7-1.5V typical (large frame)
Resonance Frequency	8-14kHz typical
$\label{eq:proposed_proposed_variation} \mbox{$V$\pi$ @resonance frequency}$	0.1-0.5V typical
PDL	SM: <0.05 dB PM: <0.1 dB
PER	PM: >18 dB with connectors
Residual Amplitude Modulation	±0.01 dB (at 1550nm)
Capacitance of Piezo	0.18µF
Maximum Applied Voltage	150V
Electrical Interface	Molex WM9131-ND or equivalent
Operation Temperature	0 to 50° C
Storage temperature	-40° to 85° C
Fiber Length (Internal) <sup>1</sup>	36 ± 2 cm (small frame) 93 ± 2 cm (large frame)
Dimensions	Small frame: 35.0 (L) x 17.0 (W) x 10.0 (H) mm Large frame: 45.0 (L) x 27.0 (W) x 11.0 (H) mm
Note: Unless otherwise stated, specifications in this table at 1. From edge of enclosure at input port to edge of en	nclosure at output port, not including boots or pigtails. Total fiber length including

#### Features:

- · All-fiber optical path
- · Low half-wave voltage
- · Large phase shift range
- Compact
- · Low insertion loss
- · Low residual amplitude modulation
- Low PDL
- · Low cost

### **Applications:**

- · Fiber interferometers
- Fiber laser systems
- · Fiber sensor systems

#### **Related Products:**

· Phase Shifters (FPS-001, FPS-003)

#### FAQ:

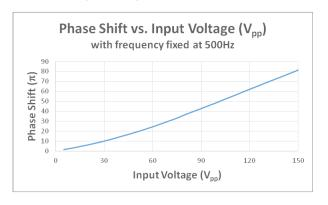
Phase Shifters

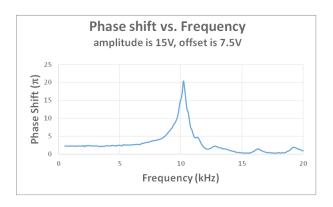
pigtails will be provided in test data for each FPS-002.

# Fiber Phase Shifter (FPS-002)

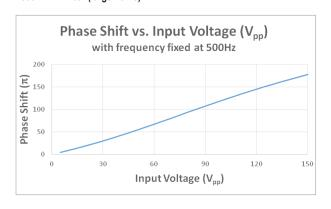
## **Typical Performance Data:**

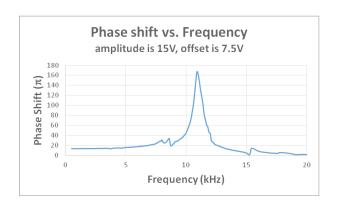
#### 1550nm SM fiber (small frame)





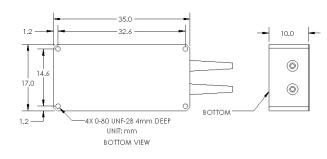
#### 1550nm PM fiber (large frame)



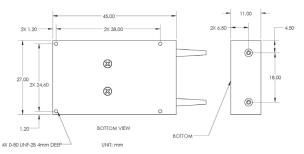


#### Dimensions (in mm):

## Small Package

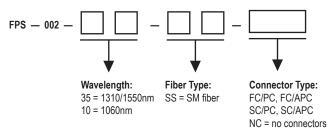


## Large Package

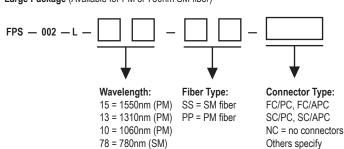


## **Ordering Information:**

Small Package (Available for 1310/1550 or 1060nm SM fiber)



## Large Package (Available for PM or 780nm SM fiber)



Others specify